# LCDM ENGINEERED GRAIN HANDLING PRODUCTS

#### **MODERN DESIGN SOLUTIONS**

## MAGNETIC **REPAIR PATCH**

### QUICK & EASY REPAIRS ON ANY CURVED METAL SURFACE

Magnetic Repair Patches can fix your equipment in seconds with minimal expense. They're made to handle grain, aggregate, glass, slurry and dust collection, making them useful for various agricultural repairs. Flexible, durable, and waterproof they come with a standard galvanized outer liner with urethane inner liners.




#### **KEY ADVANTAGES**

- » EASY TO INSTALL
- » SINGLE PERSON APPLICATION
- » FLEXIBLE, DURABLE & REUSABLE
- » DURABLE THROUGH THE TOUGHEST WEATHER CONDITIONS & CONSTANT USE.
- » USE ON METAL PIPE, CHUTES, & U-TROUGHS
- » FITS ANY SIZE PIPE 4-20 in. IN DIAMETER
- » AFFORDABLE ON ANY BUDGET.



SCAN THE QR CODE TO LEARN MORE OR CONTACT US. LCDMcorp.com




WHERE THE FUTURE OF GRAIN HANDLING IS BUILT.

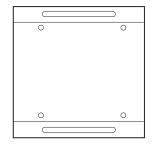
MADE UP OF DOMESTICALLY PRODUCED PRODUCTS

### MAGNETIC REPAIR PATCH

When you're working in any industry, you need to keep your equipment running to maintain productivity. That's why it's important to keep repair hardware on hand to quickly fix issues and get back to work. These patches are built to be tough, reliable and easy to apply. Magnetic patches yield significant benefits for businesses in any challenging industry dealing with metal piping and other materials.

#### MAGNETIC REPAIR PATCHES ARE AVAILABLE IN TWO SIZES:





6″ x 6″

12″ x 12″

CALL FOR PRICING







#### LEARN MORE ABOUT OUR OTHER SERVICES



CUSTOM GRAIN FLOW PRODUCT DESIGN



GRAIN FLOW FACILITY ENGINEERING



GRAIN FLOW DISTRIBUTION

#### LOCATIONS

22394 US HWY 136 MEMPHIS, MO 63555

871 RANGE END RD, DILLSBURG, PA 17019

CONTACT US TODAY

(888) 963-9145 contact@LCDMCORP.com



ENGINEERED GRAIN HANDLING PRODUCTS